Skogger

EXTRACT | ACCUMULATE | SORT | STACK | LOAD | FELL



The forester's friend

Our unique cross between a skidder and a logger, the Bell Skogger is the ultimate timber extraction machine that combines power, versatility, and efficiency to streamline every stage of the timber extraction process.

With its advanced features and robust construction, the Bell Skogger is designed to handle the toughest logging operations with ease.



Developed to be a flexible and cost-effective timber handling solution for mechanised timber operations, the four-wheel drive (4WD) Skogger design concept has versatility at its core. While developed with primarily an extraction application in mind, the boom and grapple configuration lends itself perfectly to the accumulation of timber infield for extraction, sorting, stacking, and loading timber. There is also an option to install a felling kit, which utilises a felling head where tree size, terrain, or underfoot conditions necessitate a heavier 4WD carrier.

To promote exceptional performance the Skogger utilises a simple and efficient hydrostatic-mechanical drivetrain with good ground clearance and a low centre of gravity. Its comfortable and ergonomic rubber-mounted operator cab is air-conditioned and boasts a 180° swivelling operator seat and excellent all-around visibility.

As with all Bell machines, the Skogger is fitted with components supplied by the world's leading OEM suppliers to provide users with a high-quality product that delivers unrivalled value to timber operations where cost-per-tonne is the number one priority.



Complete logging solution

Extract

As a versatile and cost-effective extraction timber handler, the Skogger can transport logs from the forest to designated landing areas in a timely and efficient manner. It's powerful engine and advanced traction control enable the Skogger to navigate difficult terrains and ensure smooth, trouble-free timber extraction operations.



Accumulate

The Bell Skogger can help loggers save time and effort thanks to its ability to gather and accumulate logs quickly, thereby accelerating timber accumulation operations. In addition, the Skogger can handle and accumulate timber of varying sizes and shapes, which ensures efficient operations and maximises productivity.

Sort

Organising and categorising logs based on quality, size and intended use is simple and effective with the Skogger and promotes optimal resource management and higher profitability.





Stack

Powerful hydraulics and precise controls enable the Bell Skogger to stack logs quickly and easily, with precision and efficiency, to help customers increase productivity.

Load

The boom and grapple configuration makes its easy to load logs of different sizes, even in challenging terrain, while the Skogger's powerful hydraulics and precise controls enable the efficient loading of logs for higher productivity.





Fell

The Skogger, with its excellent manoeuvrability and stability, fitted with the MT50FH dangle felling head, packed with enough power to efficiently handle even the largest trees, is the perfect solution for felling and extracting timber in difficult terrain.

Powerful performance

The Bell Skogger, powered by the JCB Diesel Max 444 T2 Turbo engine, delivers an impressive 74kW of power at 2 200rpm, ensuring a power-packed performance for timber extraction operations.

- With its peak torque of 425Nm at 1 300rpm, the Bell Skogger's 4.4 litre, four-cylinder, direct injection mechanical engine guarantees reliable and efficient operation while providing the necessary strength for demanding logging tasks.
- The JCB Diesel Max 444 T2 Turbo engine features a dry element filtration system with a secondary safety element and an onboard electronic engine protection system. This ensuring optimal engine performance and protection during timber extraction while the Skogger's 150-litre fuel tank capacity keeps productivity high throughout the day.



Versatile handling

The Bell Skogger's overhead boom is equipped with dual lifting cylinders and internal hose routing to ensure efficient and reliable timber handling.

• With the Indexator GV12SA rotator and Matriarch MT500LB grapple (0,5m²), featuring the innovative RE-GRIP feature, the Bell Skogger is effective in maximising productivity for logging companies.



Durable axles and tyres for superior performance

The Bell Skogger's rigid front axle and oscillating rear axle make it a master of uneven terrains, effortlessly conquering challenging landscapes during timber extraction operations.

With a rear axle oscillation travel of 30 degrees, stop to stop, the Skogger has exceptional manoeuvrability, allowing operators to navigate tight spaces and difficult terrain with ease.

Equipped with standard 23.1 - 26 (16 ply) tyres, the Bell Skogger provides reliable traction. For enhanced performance and even greater traction, an optional 18.4 - 30 (16 ply) tyres configuration is available for the toughest logging environments.



Precise control

With frame articulation of 86 degrees, stop to stop, the Bell Skogger exhibits outstanding manoeuvrability, effortlessly navigating through tight spaces during timber extraction operations.

- The operator joystick ensures precise steering control for smooth and efficient operation that enhances the overall productivity and ease of use for the operator.
- The Skogger's hydrostatic braking system, coupled with wheel-mounted dry-disc calipers on the front axle and an inboard driveline mounted disc brake, provides reliable and responsive braking performance, ensuring safety during logging operations. The spring-applied, hydraulic release dry disk brake serves as a dependable park brake, with the additional Hill Assist feature enhancing safety on inclines.

Effortless manoeuvrability with hydrostatic drive system

The Bell Skogger's hydrostatic drive system, equipped with a variable displacement, axial piston pump, provides seamless and efficient operation, allowing smooth navigation through diverse terrains.

With high and low range options and a maximum speed of 20km/h (12.5mph), the Bell Skogger effortlessly manoeuvres through challenging landscapes, ensuring timely and efficient timber extraction.

The Skogger's four-wheel drive system guarantees optimal traction, while the heavy-duty outboard planetary limited slip differential lock provides stability and control for safe and reliable operation even in rugged logging environments.

Smooth operator

The Skogger's hydraulic system delivers a high flow rate of 100l/min @ 1 800rpm, ensuring efficient and responsive hydraulic operations during timber extraction.

With a system pressure of 250 bar and an ample 80 liter hydraulic tank capacity, the Skogger guarantees smooth and reliable hydraulic performance, providing the necessary power and control throughout a wide range of logging activities.


Operator-focused design for comfort and productivity

The Bell Skogger focuses on operator comfort and productivity with its rubber-mounted, glazed, and air-conditioned operator cab providing a comfortable working environment even in challenging conditions.


The ergonomic operator controls, including the mini-coordinate joystick, make operating the Skogger precise and effortless, enhancing productivity and reducing operator fatigue.

The 180° swivel seat of the Skogger improves visibility and manoeuvrability, allowing operators to navigate logging operations with ease. A reverse camera is available as an option to improve visibility when reversing.

The ROPS/FOPS/OPS compliant operator cab further enhance safety and convenience for the operator.







Skogger



ENGINE

Manufacturer
JCB Diesel Max 444 T2 Turbo

Power 74 kW @ 2 200 rpm

Peak Torque 425 Nm @ 1 300 rpm

Displacement 4,4 litre, 4-cylinder, direct injection

Mechanical engine Equipped with a dry element filtration system with secondary safety element. Onboard electronic engine protection system.

Fuel Tank Capacity 150 litres

DRIVE SYSTEM

Hydrostatic drive system Variable displacement, axial piston pump.

Two speed High and low range. Four wheel drive.

Maximum speed 20 km/h (12.5 mph)

AXLES AND TYRES

Final drives
Heavy-duty outboard
planetary.
Limited slip differential lock.
Rigid front axle.
Oscillating rear axle.

Rear axle oscillation travel 30 degrees, stop to stop

Tyre size Standard: 23.1 - 26 (16 ply) Optional: 18.4 - 30 (16 ply)

STEERING

Frame articulation 86 degrees, stop to stop

Steering control inputs Operator joystick

BRAKES

Service brake
Hydrostatic braking, assisted
by wheel-mounted dry-disc
calipers on front axle, plus

inboard driveline mounted disc brake.

Park brake
Spring applied, hydraulic release dry disk brake.
Hill Assist.

BOOM & GRAPPLE

Overhead boom with dual lifting cylinders and internal hose routing.

Rotator Indexator

Standard GV12SA

Grapple

MT500LB (0.5 m²) Including RE-GRIP feature

HYDRAULIC SYSTEM

Variable displacement, axial piston pump.

Flow Rate 100 I/min @ 1 800 rpm

System Pressure 250 bar

Hydraulic tank capacity 80 litres

ELECTRICAL SYSTEM

Single battery 12 volt

Alternator

14 volt 95 amp LED worklights, reverse alarm & hooter.

OPERATOR STATION

Rubber mounted operator cab. Glazed and air-conditioned operator cab. Ergonomic operator controls mini-coordinate joystick.

Swivel Seat 180 degrees

Instrumentation

LCD display for all systems parameters monitoring and diagnostics.
Reverse camera.
ROPS/FOPS/OPS compliant operator cab.

TRANSPORT DIMENSIONS

Width: 3 034 mm Length: 6 930 mm Height: 3 252 mm

OPTIONAL WINCH

Line pull

Full drum: 3.3 tons Bare drum: 5.5 tons

Line speed 1st gear Full drum: 75 m/min Bare drum: 45 m/min

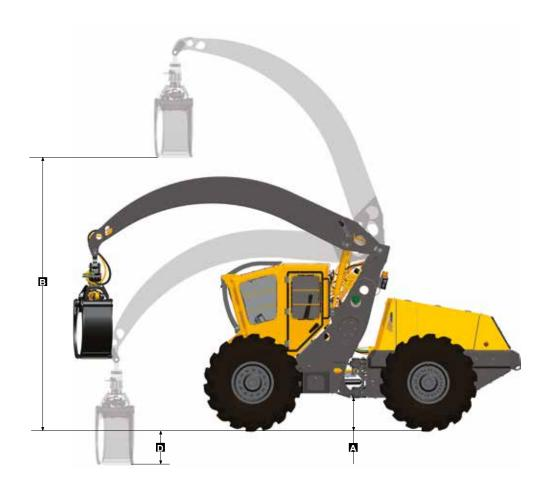
Line speed 2nd gear Full drum: 150 m/min Bare drum: 90 m/min


Cable thickness: ø10 mm Rope length: 40 m




Dimensions

Machine Dimensions		
Α	Ground clearance-artic	479 mm
В	Grab reach height - boom up - attachment extended	4 456 mm
С	Outer tyre width	2 996 mm
D	Hammer reach height - boom down - attachment retracted	583 mm







Technical specifications and designs may vary according to options available from time to time. With our policy of continuous improvement we reserve the right to change details without prior notice. Photographs, diagrams & drawings featured in this brochure may include optional equipment.

BELL INTERNATIONAL: Tel: +27 (0)35-907 9431

E-mail: marketing@bellequipment.com

Web: www.bellequipment.com

Tel: +61 (0)8 9355 2442 Tel: +49 (0)6631 / 91 13 0

Tel: +33 (0)5 55 89 23 56 Tel: +44 (0)1283 712862

Tel: +27 (0)11 928 9700



Tel: +1 (704) 655 2802



